**Products** 

# Technical Information Conducal CLY421

Conductivity calibration set for ultrapure water applications

Factory calibrated measurement box



### Certified for comparison measurement in ultrapure water up to $20 \mu S/cm$

### **Application**

Ultrapure water is used in sensitive areas of the pharmaceutical and food industries and in process engineering. Calibration of process conductivity measurement is obligatory for these applications.

Since calibration solutions with very low conductivity are unstable, there is no standardization for conductivities below 74  $\mu$ S/cm.

Conducal is a reference unit that permits the calibration of process measuring devices by means of a certified comparison measurement.

### Areas of application

- $\blacksquare$  Calibration of quality-relevant process measurements in the ultrapure water range up to 20  $\mu S/cm$
- Checking of in-line measurements in the process, e.g. after inspections or interruptions in operation

- Checking of conductivity measuring equipment primarily in the pharmaceutical and food industries
- Checking and calibration for product quality assurance, e.g. in semiconductor production

### Your benefits

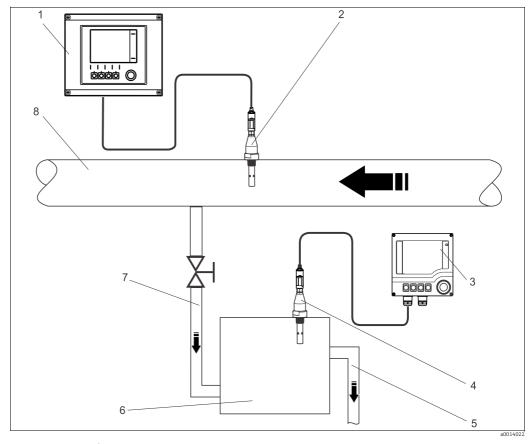
- Factory calibration traceable to SRM by NIST and DAkkS
- Factory calibration of Conducal system according to ASTM D-5391-93
- Flow assembly with adjusting and monitoring functions according to ASTM D-5391
- Flexible applicable in the field thanks to:
  - battery-driven system (independent of power network)
  - robust case IP67 with external power connection



## Function and system design

### Measuring arrangements

### Comparison measurement with a bypass (preferred)



 ${\it Measuring system for by pass comparison measurement}$ 

- Process transmitter
- 2 Process conductivity sensor 6
- 3 Transmitter calibration set
- 4 Conductivity sensor calibration set
- Bypass outlet
- 6 Flow assembly calibration set
- 7 Bypass inlet
- 8 Sterile main pipe

With this arrangement, it is important to make sure that the composition of the medium and the temperature at the process measurement point and comparison measurement point are the same.

### This is ensured by:

- Using short hose connections
- Waiting until the temperature in the flow assembly adjusts to match the process temperature.

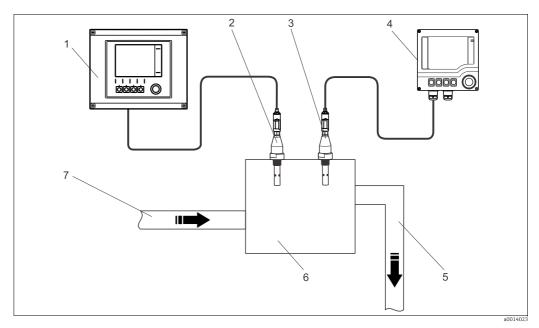
### Advantage:

Process stays hygienic

### Disadvantage:

• Waiting time for temperature harmonization

### Direct comparison measurement



 ${\it Measuring \ system for \ direct \ comparison \ measurement}$ 

- 1 Process transmitter process
- 2 Process conductivity sensor
- 3 Conductivity sensor calibration set
- 4 Transmitter calibration set
- 5 Outlet
- 6 Flow assembly calibration set
- 7 Inlet

The flow assembly included with the calibration set has two mounting positions for conductivity sensors. This allows a direct comparison measurement.

#### Advantage:

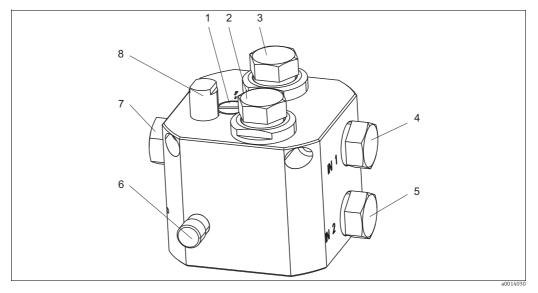
- No temperature difference, that means no waiting time
- Absolutely identical medium

### Disadvantage

• As it is necessary to remove the sensor from the process, the medium can be contaminated.

#### Flow assembly

The Conducal calibration set contains a special flow assembly for the conductivity sensor CLS15D.

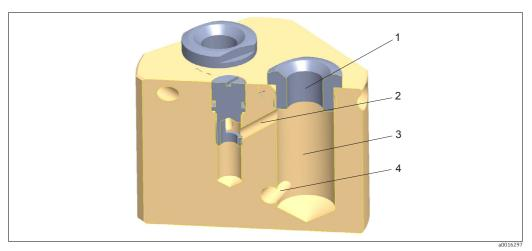


Flow assembly

- 1 Switch over from bypass (1) to direct (2)
- 2 Installation point for calibration set conductivity sensor
- 3 Installation point for process conductivity sensor
- 4 Inlet for bypass measurement
- 5 Inlet for direct comparison measurement
- 6 Flow control valve
- 7 Outlet
- 8 Flow monitoring

#### **Bubble trap**

To prevent corrupted conductivity measurement the medium has to be bubble free. Outgassing can occur when the medium relaxes tension. That means also in this bypass arrangement. Thanks to the integrated bubble trap the medium around the conductivity sensor stays bubble free.



Medium feeding at comparison measurement with bypass

- 1 Vent hole
- 2 Inlet
- 3 Second installation place
- 4 Lateral bore hole

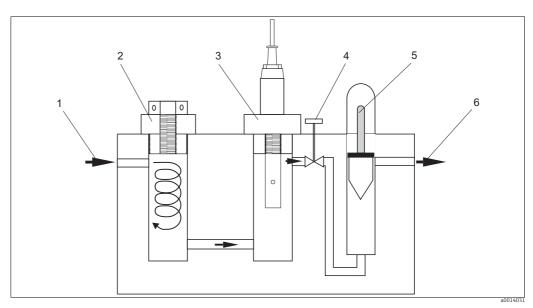
When the flow assembly is used in the bypass mode, the second installation place is used as hydrocyclone. The tangential medium inlet induces a turbulent flow. The bubbles can exhaust upwards through the vent hole. The medium is fed to the measurement chamber via the lateral bore hole.

### Controlled conditions with flow monitoring

For the calibration with Conducal according to ASTM D-5391, a minimum flow specified by the sensor manufacturer has to be kept.

The flow assembly of the calibration set is designed according to the standard specifications of the conductivity calibration.

- Bubble trap (at the bypass measurement)
- Float-type flow meter
- Flow adjustment with control valve
- Temperature resistant up to 100 °C (210 °F)

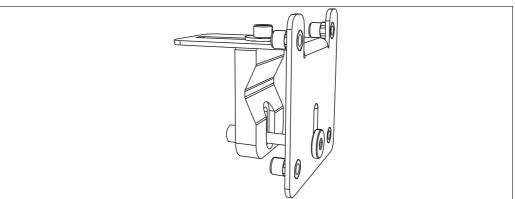


Schematic of bypass arrangement

- 1 Inlet G½
- 2 Venting
- 3 Conductivity sensor calibration set
- 4 Flow adjustment control valve
- 5 Flow monitoring
- 6 Outlet G½

### Carrier for pipe mounting

The flow assembly is equipped with a flexible carrier system for mounting at round and rectangular pipes. This makes comparison measurement in the field safe and easy.

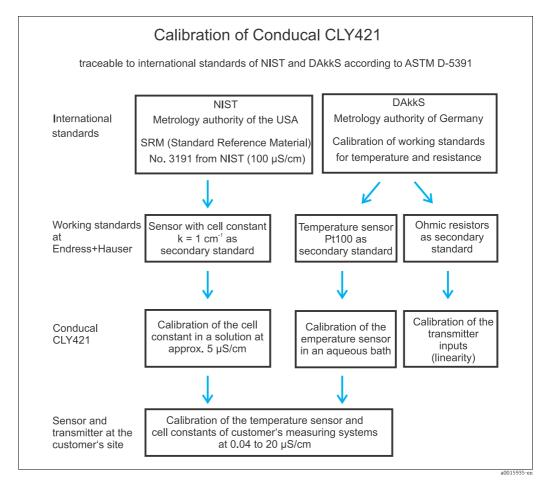


Carrier

Endress+Hauser 5

a001403

#### Calibration



Flow chart

# Input

### Measured variables

 $\mu S/cm$  or  $M\Omega cm;$  configurable

# Power supply

Supply voltage	Wide-area power pack 100 to 240 VAC, 47 to 63 Hz, Class II equipment with functional grounding
Rechargeable battery	Integrated lithium ion battery 14.4 V; 2.4 Ah The fully charged battery enables a calibration set operating time of over 80 hours.
External sensor cable connection	Buccaneer plug, 6-pin , IP 68

	Performance characteristics		
Error calculation	Reference system adjustment with standard NIST reference material		
	Uncertainty of reference solution	0.2 %	
	Uncertainty of temperature measurement	<< 0.1 %	
	Uncertainty of reference system display	0.2 %	
	Total uncertainty of reference system adjustment	0.3 %	
	Conducal adjustment with 5 $\mu S/cm$ (or 200 $k\Omega cm)$		
	Uncertainty of reference system adjustment	0.3 %	
	Uncertainty of reference system measurement at 5 µS/cm	0.6 %	
	Uncertainty of Conducal display at 5 µS/cm	0.6 %	
	Total uncertainty of Conducal adjustment with 5 $\mu$ S/cm	0.9 %	
	(Only corresponds to the uncertainty of Conducal. The adjustment of measuring points with Conducal requires an additional uncertainty analysis)		
	The change of the CLS15D cell constant in the conductivity range between t material and 5 $\mu\text{S/cm}$ is not considered.	he standard reference	

### Reference devices

Reference measuring device used Reference measuring cell used

Liquiline CM42 Condumax CLS15D

Depending on availability, different standard NIST reference materials are used to adjust the

reference system. Normally SRM 3191 is used with a nominal value of 100  $\mu S/cm$  .

## **Environment**

Ambient and storage temperature range	5 to 40 °C (41 to 104 °F)
Humidity	max. 80 %
Altitude	Up to 2000 m
Degree of protection	IP 30 with case open IP 67 at closed case without power cord Use indoors (pollution level II)

# **Process**

Process temperature	0 to 100 °C (32 to 210 °F)
Process pressure	max. 6 bar (87 psi)
Minimum flow	30 l/h (8 gal/hr)

# **Mechanical construction**

Dimensions	LxWxH	530 x 442 x 215 mm (20.9" x 17.4" x 8.5")	
Weight	Approx. 12.7 kg (28 lbs)		
Materials	Flow assembly	PVDF	
	Clamp seal	EPDM	
	Adapter	PVDF	
Process connections	Inlet	G½ or Clamp ½"	
	Outlet	G½ or Clamp ½"	
	Vent	G½	

### Certificates and approvals

# Electromagnetic compatibility

 $Interference\ emission\ and\ interference\ immunity\ complies\ with\ EN\ 61326:\ 2005,\ Namur\ NE\ 21:2007$ 

### Factory calibration certificate

The Conducal CLY421 calibration set is calibrated and adjusted at the factory. With the aid of a reference system, the CLS15D reference sensor is calibrated precisely in accordance with the specifications of ASTM Standard D-5391-93. In this way, the cell constant and temperature offset of the sensor are determined and recorded in the factory calibration certificate.

The certificate, which is created for each individual Conducal CLY421 kit, is enclosed in the calibration set.

Removing covers or opening the housing results in termination of the factory calibration.

### **Ordering information**

#### **Product structure**

You can create a valid and complete order code with the configurator on the internet.

To get to the product page enter the following address into your browser: www.products.endress.com/cly421

1. You can choose from the following options on the product page located on the right:

### Product page function

- :: Add to product list
- :: Price & order information
- :: Compare this product
- :: Configure this product
- 2. Click "Configure this product".
- 3. The configurator opens in a separate window. You can now configure your device and receive the complete order code that applies for the device.
- 4. Afterwards, export the order code as a PDF or Excel file. To do so, click the appropriate button at the top of the page.

### Scope of delivery

The delivery comprises:

- 1 Calibration set in the version ordered
- 1 Set of Operating Instructions for Conducal CLY421
- 1 Certificate of calibration

### Accessories

### **Calibration service**

### Recalibration

- Depending on the operating conditions and the frequency of use, the conductivity calibration set must be calibrated regularly at the manufacturer's factory.
   Recommended recalibration interval: 1 year



